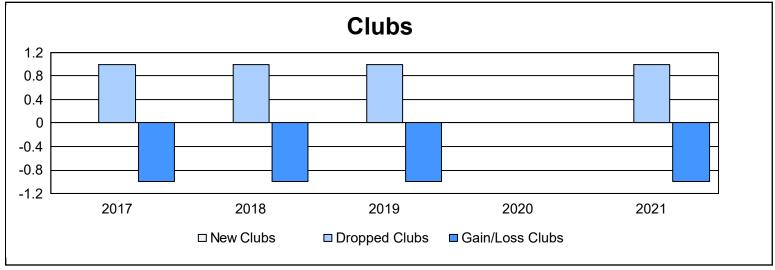
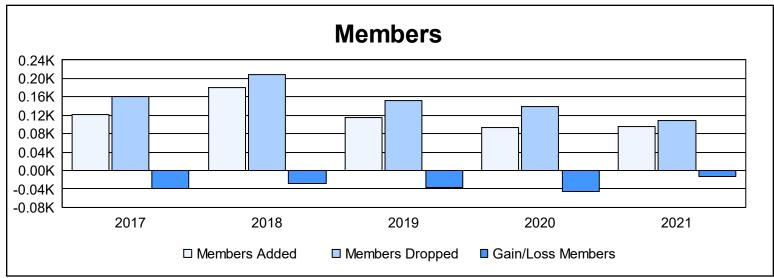
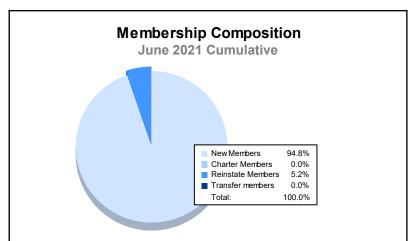
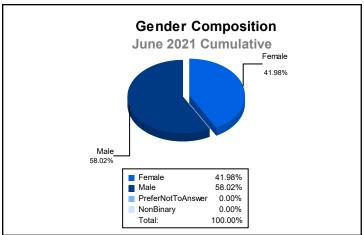
District 49 B As of June 2021 Cumulative

Year	New Clubs	Dropped Clubs	Gain/ Loss Clubs	New Members	Charter Members	Reinstate Members	Transfer Members	Total Member Added	Total Members Dropped	Gain/ Loss Members
2016-2017	0	1	-1	118	1	1	2	122	161	-39
2017-2018	0	1	-1	174	0	4	2	180	209	-29
2018-2019	0	1	-1	110	0	3	2	115	151	-36
2019-2020	0	0	0	85	0	5	4	94	139	-45
2020-2021	0	1	-1	91	0	5	0	96	109	-13
Average	0	1	-1	116	0	4	2	121	154	-32









MBR0065 Page 2 of 2 8/17/2021 9:40:55AM